

YOUR GUIDE TO GOING BRONZE

Junior Workbook for Earning Your Girl Scout Bronze Award



The Girl Scout Bronze Award

GIRL SCOUT BRONZE AWARD AT A GLANCE

STEPS TO BRONZE



STEP (

Go on a Junior Journey, including the Journey Take Action project.



Build your team. Your team can be a troop or part of a troop. You can be a group of individually registered girls or a girl who has arranged to work with friends.



Explore your community to learn about community issues that interest you. This can be your school, your neighborhood, Girl Scouts or your faith-based community. Share what you've discovered with your team.



Choose a project. Research your team's top community issues, discover root causes and decide on a Bronze Award Take Action project.



Spread the word about your project when you're done. Inspire others! You can give a presentation at your school or to your service unit or to another troop.



Make a plan to carry out your Bronze Award Take Action project.



Submit a Brag Sheet after your project is completed and before September 30 of your 5th grade year to share your experience with Girl Scouts Carolinas Peaks to Piedmont.



Put the plan in motion. Spend 20 hours each to earn the award. Your planning time counts too. Use the log in your guide to track your time.



TABLE OF CONTENTS

Get Ready for a BIG Adventure!	2
About the Bronze Award Project	3
Here's How to Get Started	3
Step 1: Go on a Junior Journey	4
Step 2: Build Your Team	7
Step 3: Explore Your Community	9
Step 4: Choose Your Bronze Award Project	11
Step 5: Make a Plan	.18
Step 6: Put Your Plan in Motion	22
Step 7: Spread the Word	24
Step 8: Submit Your Brag Sheet	25
What Comes Next?	25





The Girl Scout Bronze Award is the highest honor a Girl Scout Junior can achieve. When you work on the award, you'll get a chance to use your unique skills and explore your interests. And you'll have a chance to make a real difference in your community.



Girls from Girl Scout Troop 13162 earned the Girl Scout Bronze Award by making homemade tug toys for the animals at the shelter and hosted a pet food drive to collect needed supplies.



Girl Scout Troop 12986 earned their Girl Scout Bronze Award by making a Little Free Library in Guilford County.



Girl Scout Troop 40514 earned their Girl Scout Bronze Award by designing bandanas and hats to give to cancer patients that would encourage them during their treatment and held a canned food drive-thru for the Cancer Center's food pantry.



Girl Scout Troop 2744 earned their Girl Scout Bronze Award by adding trash and recycling bins to their schools' playgrounds and fields.



ABOUT THE GIRL SCOUT BRONZE AWARD

The Bronze Award Take Action project is

special. It will be different than other projects you've done as a Girl Scout, like collecting coats for the homeless or pet food for an animal shelter.

These projects are great. But with the Girl Scout Bronze Award project, you'll take a deeper look at a community issue. You and your team will research to understand what causes the issue. You'll think of solutions. And, you'll work with the community to complete your project. That's what makes the Bronze Award project a Take Action project!



HERE'S HOW TO GET STARTED

Let's get going! You'll need to check these three items off your to-do list before you begin working on the Girl Scout Bronze Award:



Your Junior Journey is important. In fact, completing it is the first step in earning the Girl Scout Bronze Award. If you've already done a Junior Journey, including a Take Action project, start with the reflection activity on page 6. Then move on to Step 2 of the Girl Scout Bronze Award.





Go on a Junior Journey

Doing a Journey will help you build skills like planning and working with a team. As you work on a Journey, you'll also have new experiences like meeting people in your community. You'll need these skills and experiences to succeed on your Bronze Award Take Action project. You'll also earn new leadership awards that you can be proud of.



Choose from these Junior Journeys:



It's Your World—Change It!

Explore your own talents and learn about women who have made the world better. As you follow along in *Agent of Change*, you'll also discover the benefits of teamwork—whether it's talking about energy use, helping a local food bank or using your unique talents in other ways.

It's Your Planet—Love It!

As part of *GET MOVING!*, you'll go for nature walks, interview power-use experts and conduct energy audits of local buildings. Then complete a Take Action project by launching carpools, working to dim the lights on city buildings and promoting energy savings at school.

It's Your Story—Tell It!

Exploring new roles and busting stereotypes are just two of the activities you'll enjoy on the *aMUSE* Journey. Whether it's role-playing, speaking to actors about their characters or starting a "mix-itup" day to meet new classmates, you'll develop increased confidence and inspire others.



Or choose these digital Junior Journeys:

(find them in the Volunteer Toolkit)

Think Like an Engineer

You'll discover how to think like an engineer by participating in hands-on design challenges and completing a Take Action project.

Think Like a Programmer

You'll learn how programmers solve problems, participate in interactive computational-thinking activities and complete a Take Action project.

Think Like a Citizen Scientist

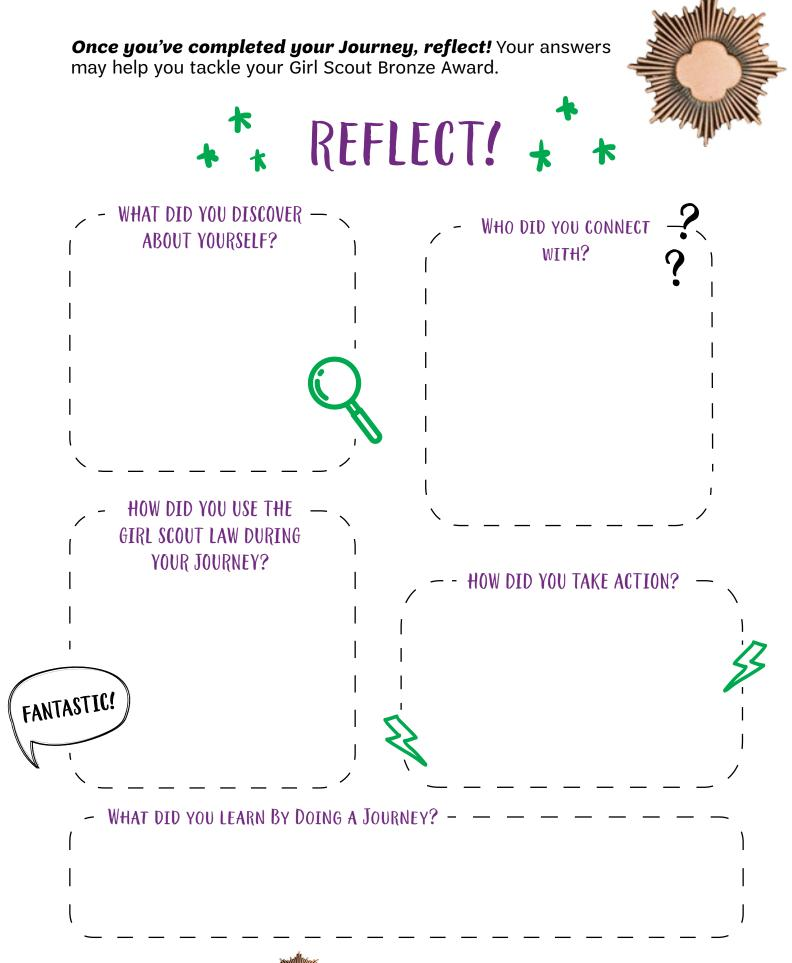
In this Journey, you'll practice the scientific method by undertaking a citizen science project. You'll make observations, collect data and work with scientists who provide feedback on research and findings. Then, you'll complete a Take Action project.

Outdoor

Deepen your outdoor skills and learn about protecting the environment when you go outdoors. Plan a Take Action project that makes your favorite outdoor space a better place.

Use the Award and Badge Explorer to learn more about Journeys. Find it at **girlscouts.org.**





YOUR GUIDE TO GOING BRONZE

STEP 2

Build Your Team

Earning a Girl Scout Bronze Award is a

team project. You and other Girl Scout Juniors will go on this adventure together. Your whole troop or a group of girls from your troop can be a team. Don't know any other Girl Scout Juniors? Friends can be on your team—as long as they are in fourth or fifth grade.

After you've built your team, hold a meeting to get to know each other.

Even if you've been in a troop together or friends for years, see if you can discover something you didn't know! Play a game or two to get the ball rolling. Try "ROLL WITH IT."







What you'll need:

Dice

What to do:

Sit in a circle. Each person has a chance to roll the dice and answer a question based on the number rolled.

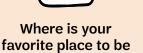




What is your favorite Girl Scout experience and why?

What one thing would you change in the world and why?





What is one of your strengths? When did you use it?



and why?

Who do you most admire and why?



WILD CARD you can answer any question you'd like!





Then, think about the things you love to do.

Do you love spending time with friends? Whipping up a treat or two in the kitchen? Being outdoors? Building a robot in your room? Does a good book or a zipline make you happy? List it all. Then share your list with your team. You'll learn about the interests and talents of your teammates. Some of these may be useful to know for your Girl Scout Bronze Award project. And some will just be fun!

IN MY FREE TIME	
I LIKE TO:	

THESE MAKE	 	
ME HAPPY:	 	

MY BEST	 	 -	 	 		 	-	-	 	-	 	 -	 	-	 	-	 	-	 	 	-	-								
MEMORY IS:																														
	 	 -	 	 	-	 	_		 	_	 	 _	 	-	 	-	 		 	 	-	 		 	_	 		 		-

I'M INTERESTED	
IN:	

| THESE ARE |
 |
- |
- |
 |
 |
 | |
- |
- |
 |
 |
- |
 |
 |
 |
|----------------|------|------|------|------|------|------|------|-------|-------|------|------|------|---|-------|-------|------|------|-------|---------|------|------|
| MY
TALENTS: |
 |
 |
 |
 |
 | - |
_ |
 |
 |
 |
 |
· - |
 |
 |

I'VE ALWAYS WANTED TO	
LEARN:	

Before you end your first team meeting, decide on team rules. HINT: Use the Girl Scout Law as your guide.





Explore Your Community

Earning the Girl Scout Bronze Award is an adventure. Start by exploring. Take a look at what's going on around you. That's the best way to come up with project ideas that will make a difference.

Take a fresh look at your community: your block, your neighborhood, your school. As you walk, bike or ride, keep your eyes open for ways you and your team can make a positive change. Look for problems that could be fixed or improved.

Use the chart on page 10 to keep track of your ideas. Follow the example if you need help getting started.



YOU CAN USE THESE IDEAS TO HELP YOU OBSERVE:



Keep an open mind. Ideas can come from anywhere. Are students wasting paper in school? Would your neighborhood be improved with a wall mural? Is there a missing sidewalk that makes walking difficult? Observations like these may be a Girl Scout Bronze Award project.



YOU'RE

STUCK:

IF

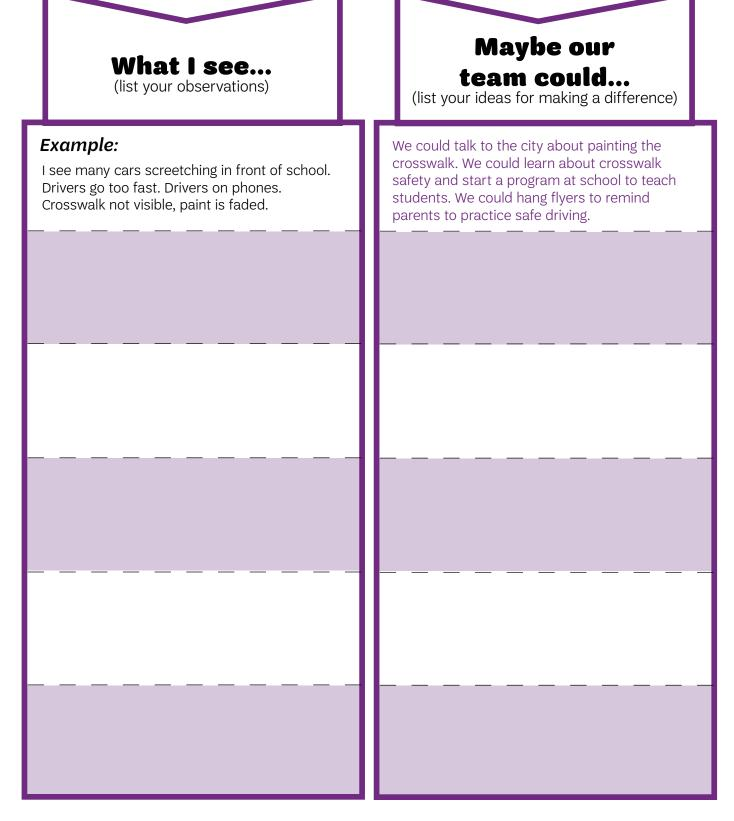
Make it a team activity. Get together as a group to walk your school or block. Discuss what you see.

Think about something that would make your own life better. Chances are good that others have the same need.

Here's an example: Maybe you feel like you should get more exercise so that you'd be healthier. But you don't know how to get started. Other people probably feel the same way. You could create a "Let's Move It" club that meets a few days a week after school. You could learn jump rope techniques, run races, organize games—anything that keeps you and others active.



MY OBSERVATION CHART

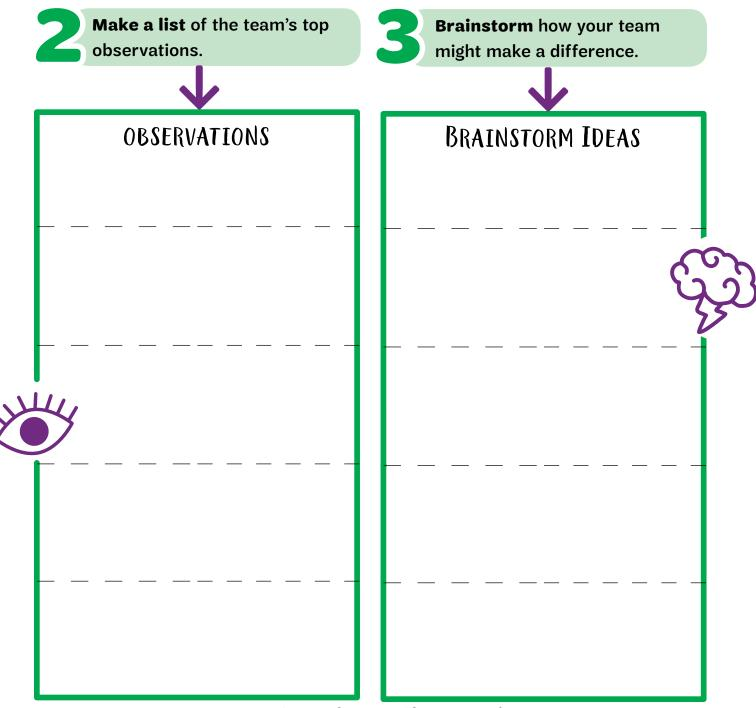






Choose Your Girl Scout Bronze Award Project

Meet with your team. Share your observations. Choose the ones you're most excited about!



Use a separate piece of paper if you need more room!





Work together to choose the top three topics/issues that interest the team.

TOPIC 1:

TOPIC 2:

TOPIC 3:



Get information! Research to understand the root causes of the three topics/issues and to find solutions.



You can research at the library (books, magazines, newspapers) and online. Read the Internet Safety Pledge. Find it on our website at www.girlscoutsp2p.org.

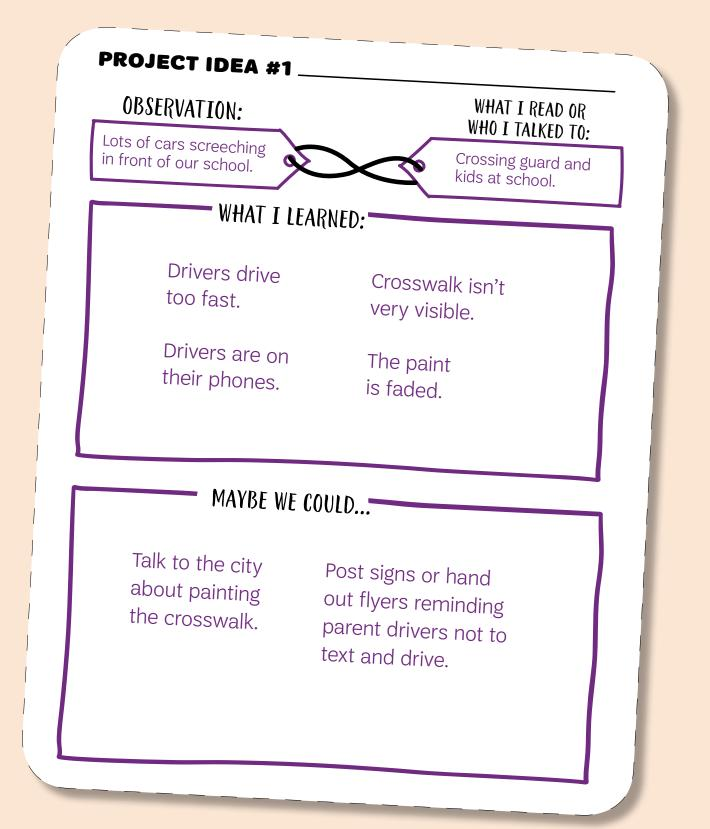
It's also a good idea to talk to experts. You might find it hard to talk to adults about your project, especially if you don't already know them. Start with people you know first, like your teachers and neighbors. Speaking with adults like these first can help boost your confidence. When you do talk with others, go as a team. You'll find it helpful to be in a group.

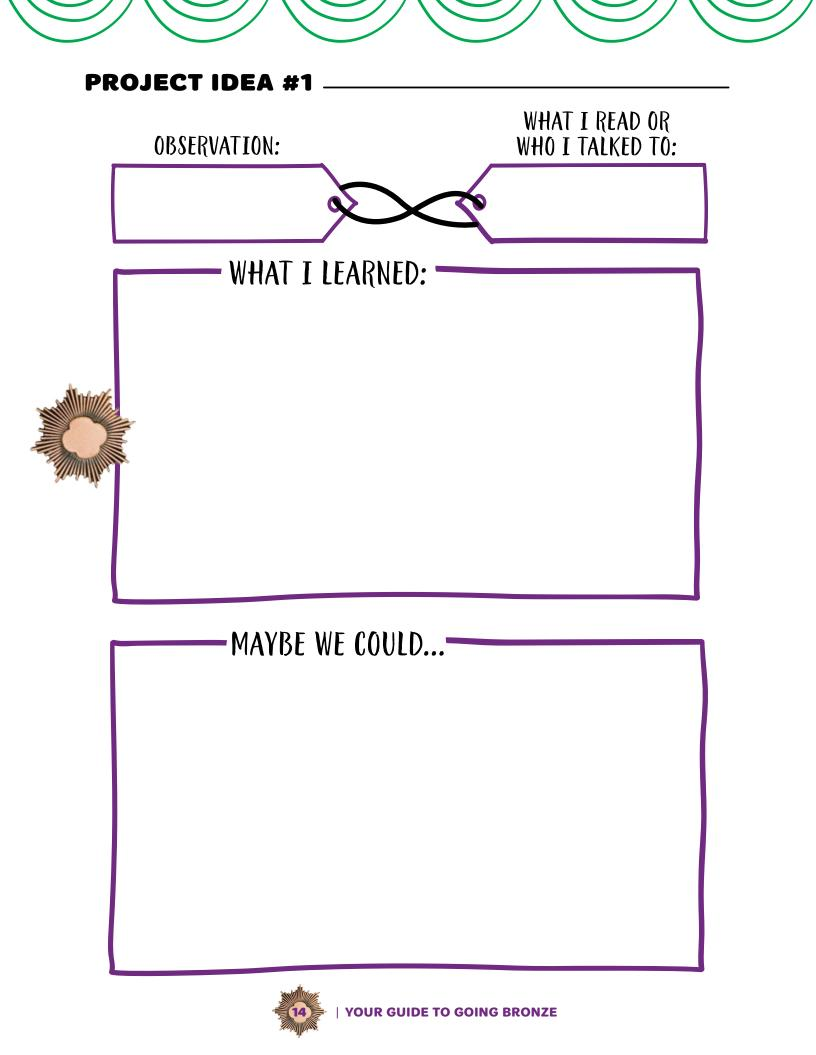
6

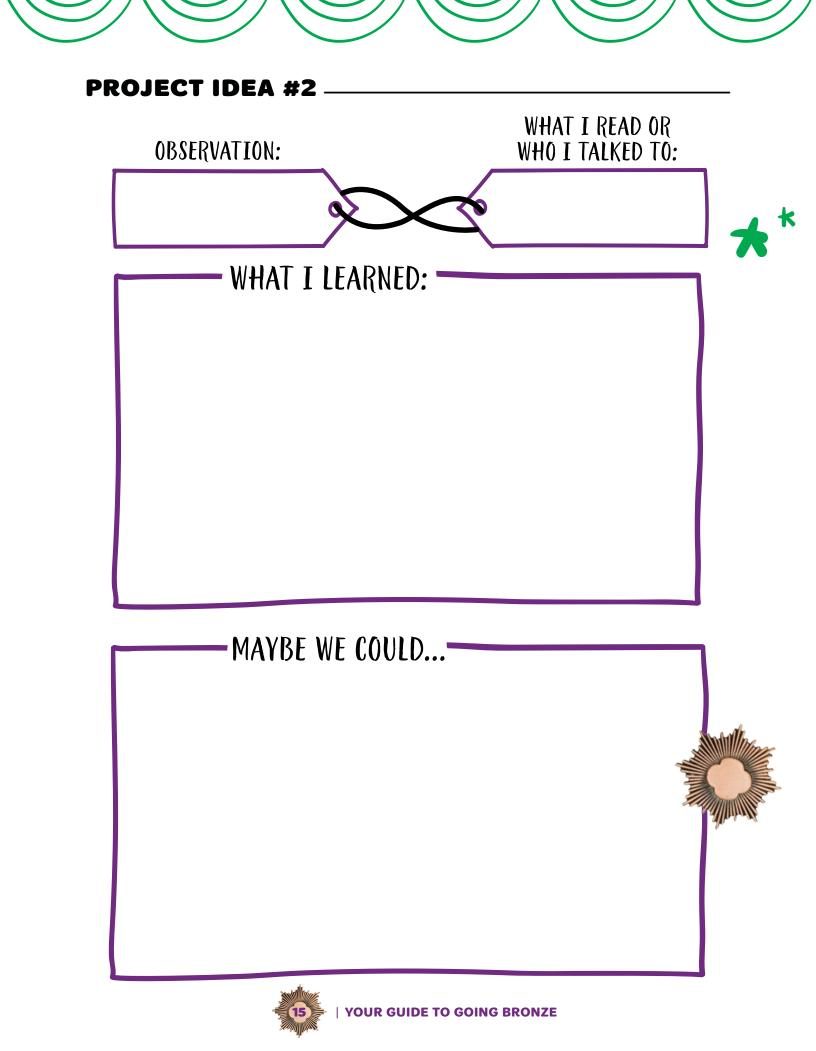
Take Notes. Use the project idea sheets on the next few pages to keep track of what you learn when you research.

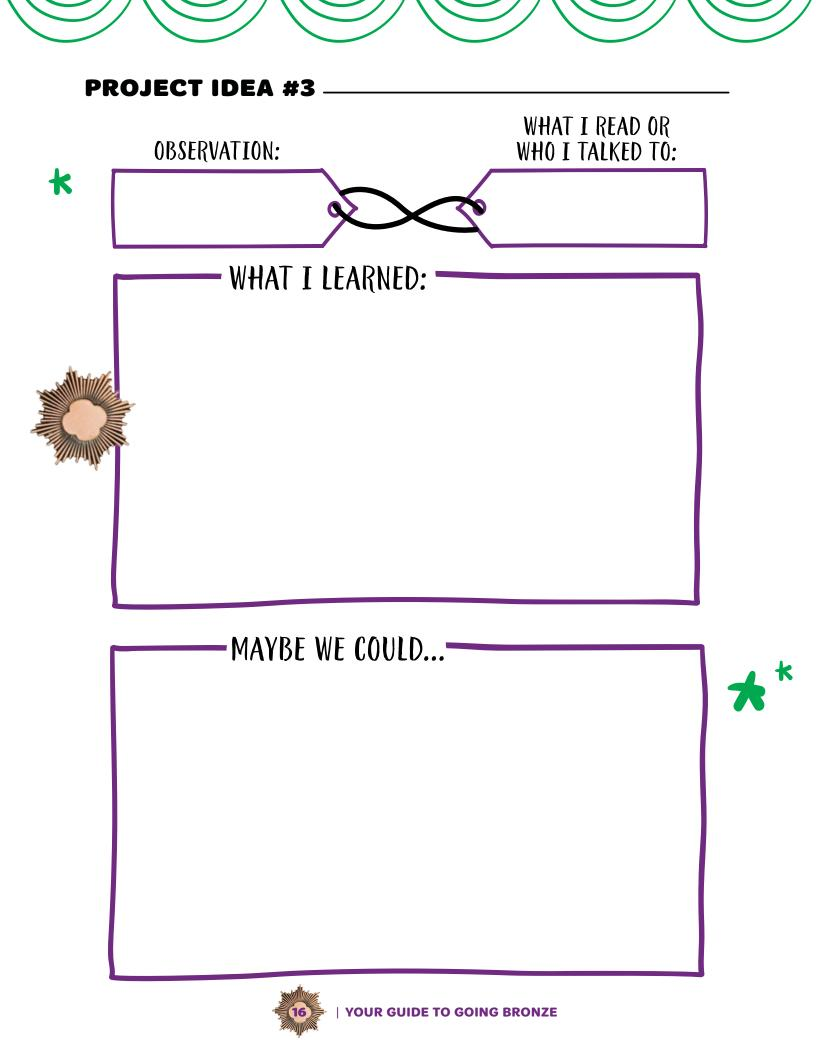


Here's an example:









Share your project idea charts with your team.

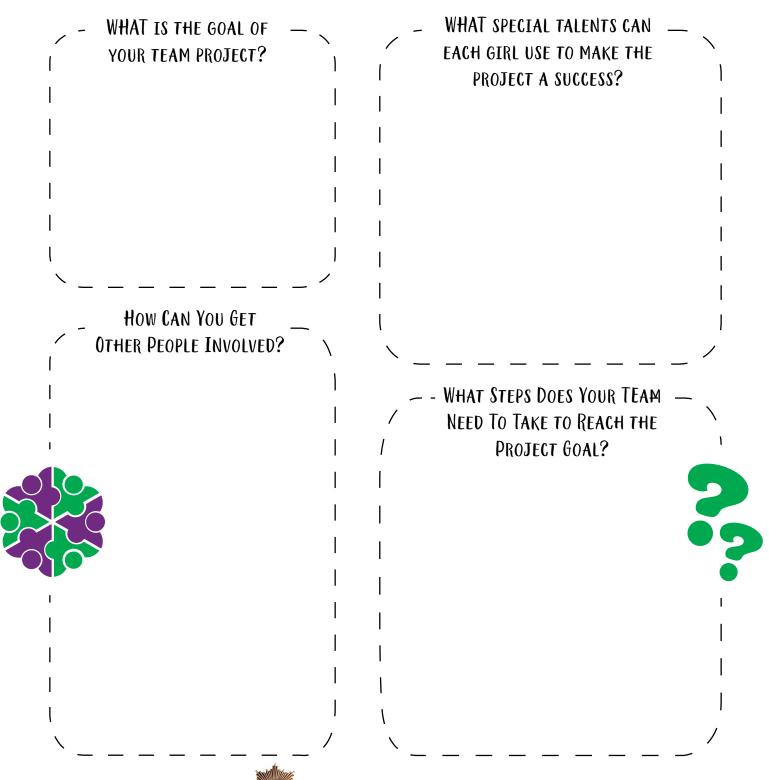
Together pick one project topic. If you're having trouble deciding, ask the questions below about each topic/issue. Your answers my help you.






ED

Great job! By now, you've already learned some things about your community. And you've picked a topic for your Bronze Award Take Action project. Give yourself and your team a pat on the back! Ready to move forward? Start by making a plan. It's a surefire way to get off to a good start. *Think your plan through by answering these questions:*





Can you make your project last?

Making your project last-even after you're done is called sustainability. Girl Scout Silver and Gold Awards are sustainable. So thinking about sustainability can help you prepare for these Highest Awards. *Read below to see how one team made their Girl Scout Bronze Award project sustainable.*



SUSTAINABILITY: HERE'S WHAT ONE TEAM DID...

One Girl Scout Bronze Award team wanted to make new students feel more at home at their school. They started a program called "What a Pal!" The program was a buddy program for new students. The Bronze Award team ran the program until they graduated. But the program didn't end there. The team asked the principal to continue the program and the principal agreed. As a result, students who are new to the school always have a buddy.

How could your team make your project sustainable?





Answer this question as a team and you'll be ready to roll in Step 6.







Use the Take Action Chart on this page to assign tasks and due dates. Use the log on the next page to keep track of the time YOU spend on your Bronze Award Take Action project. Make copies of these pages if you need more space.

	TEA	AM ACTI	ON CH	ART	
ACTION TO	Take	How We'll Do It	DUE DATE	Who Wi	LL DO IT?

ACTION TO TAKE		DUL DAIL	
		L	·
	<u> </u>	L	·

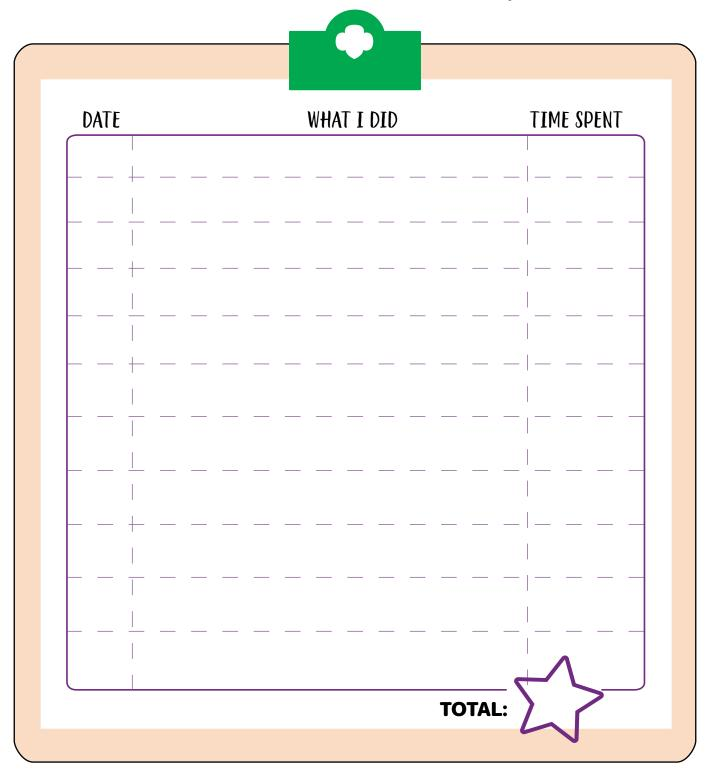


DON'T FORGET! Take photos or shoot video to document your Bronze Award Take Action project as you work on it. Use these items to tell your Girl Scout Bronze Award story in **Step 7: Spread the Word.**





You can use this log to track the time you spend on your Girl Scout Bronze Award Take Action Project.





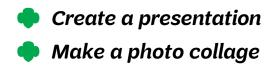


Each Bronze Award Take Action project tells a story of inspiration and teamwork. It's also a story of change for the better. Before you submit your Brag Sheet, tell your story! When you tell your story, be creative and have fun. After all, your story celebrates all you have accomplished.

Spread the Word

How will your team tell their Girl Scout Bronze Award story?

It's up to you, of course! You can:



Put together a scrapbook Create a short video

Think about these questions as a team. Your answers can help you put your Girl Scout Bronze Award story together.

\mathbf{n}	How did you decide what
	was needed
	in your community?

How did you solve problems that came up? and Law?

How did you live out the Girl Scout Promise



How has your team made the world a better place?



How did your team work together?

What did you discover about yourself?



Once you've put your story together, find ways to share it so that you can inspire others. Share your story with another Girl Scout troop, your service unit or students at your school.

You can post your story online with the help of your troop leader or another troop volunteer. Present your project at a community meeting. Or, display your project at a local library for others to see.

DID YOU KNOW?

As a Girl Scout, you're a member of a worldwide community. There are Girl Scouts and Girl Guides in 146 countries! Take time to think about how people in other parts of the world might address the issue that you've chosen to work on. Are there ways to tell your story to people in other places so that they can learn about what you did?



STEP 8

Turn in Your Final Report

You've made it to the last step! Submit a Brag Sheet about your Bronze Award Take Action project to Girl Scouts Carolinas Peaks to Piedmont. Submit one form for each project.

You can submit your Brag Sheet online at **www.girlscoutsp2p.org** to make your award official.

Girl Scouts Carolinas Peaks to Piedmont is excited to learn about all you've accomplished and celebrate with you!

WHAT COMES NEXT?



Give thanks. Be sure to thank everyone who has helped you along the way. A hand-written note or an e-mail with a project photo means a lot.

Celebrate Girl Scout-style. Plan a special ceremony with your team to receive your Girl Scout Bronze Award pins, certificates and letters of recognition. You can also celebrate with your Girl Scout sisters at our annual Highest Awards Ceremony!





Set your sights on Girl Scout Silver and Gold Awards. Imagine all you can do!



The Girl Scout Silver Award

- Earn the Girl Scout Silver Award when you're in grades 6-8.
- Be registered as a Girl Scout Cadette.
- Complete a Girl Scout Cadette Journey before you begin.
- Find out more at www.girlscoutsp2p.org.

The Girl Scout Gold Award

- Earn the Girl Scout Gold Award when you're in grades 9-12.
- Be registered as a Girl Scout Senior or Ambassador.
- Complete two Senior or Ambassador Journeys or one Journey (if you've earned the Girl Scout Silver Award) before you begin.
- Find out more at www.girlscoutsp2p.org.

Earn your Trifecta Award!

The Trifecta Award honors girls who have earned all three of Girl Scouting's highest awards – the Bronze Award, Silver Award and Gold Award! GSCP2P celebrates girls that accomplish this incredible achievement and continuously strive to make the world a better place each year at the GSCP2P Highest Awards Ceremony.



YOUR GUIDE TO GOING BRONZE

girl scouts carolinas peaks to piedmont

www.girlscoutsp2p.org info@girlscoutsp2p.org 800-672-2148